EXECUTIVE SUMMARY

ICT IN HEALTH SURVEY

2019

CGIDI

Brazilian Internet
Steering Committee

Brazilian Network Information Center - NIC.br

CEO: Demi Getschko CFO: Ricardo Narchi CTO: Frederico Neves

Director of Special Projects and Development: Milton Kaoru Kashiwakura

Chief Advisory Officer to CGI.br: Hartmut Richard Glaser

Regional Center for Studies on the Development of the Information Society – Cetic.br

Executive and Editorial Coordination: Alexandre F. Barbosa

Scientific Coordination: Heimar de Fátima Marin

Survey Project Coordination: Fabio Senne (Coordinator), Ana Laura Martínez, Daniela Costa, Fabio Storino, Leonardo Melo Lins, Luciana Piazzon Barbosa Lima, Luísa Adib Dino, Luiza Carvalho and Manuella Maia Ribeiro

Statistics and Quantitative Methods Coordination : Marcelo Pitta (Coordinator), Camila dos Reis Lima, Isabela Bertolini Coelho, José Márcio Martins Júnior, Mayra Pizzott Rodrigues dos Santos and Winston Oyadomari

Sectoral Studies and Qualitative Methods Coordination: Tatiana Jereissati (Coordinator), Javiera F. Medina Macaya and Stefania Lapolla Cantoni

Process and Quality Management Coordination: Nádilla Tsuruda (Coordinator), Fabricio Torres and Patrycia Keico Horie

ICT in Health Survey Coordination: Luciana Portilho

Field Management: IBOPE Inteligência Pesquisa e Consultoria Ltda, Helio Gastaldi, Rosi Rosendo, Tais Magalhães, Ligia Rubega, Ester Pereira Veloso and Letícia Passos

Editing support team: Comunicação NIC.br: Caroline D'Avo, Carolina Carvalho and Renato Soares

Proofreading and Revision in Portuguese: Magma Editorial Ltda., Aloisio Milani, Christiane Peres, Lúcia Nascimento and Alexandre Pavan

Translation into English: Prioridade Consultoria Ltda., Grant Borowik, Isabela Ayub, Lorna Simons, Luana Guedes, Luísa Caliri and Maya Bellomo Johnson

Graphic Design: Pilar Velloso

Publishing: Pilar Velloso and Polyana Achcar

Brazilian Internet Steering Committee - CGI.br

(in October, 2020)

Coordinator

Marcio Nobre Migon

Counselors

Beatriz Costa Barbosa Cláudio Benedito Silva Furtado

Demi Getschko

Domingos Sávio Mota

Evaldo Ferreira Vilela

Franselmo Araújo Costa

Heitor Freire de Abreu

Henrique Faulhaber Barbosa

José Alexandre Novaes Bicalho

Laura Conde Tresca

Leonardo Euler de Morais

Luis Felipe Salin Monteiro

Marcos Dantas Loureiro

Maximiliano Salvadori Martinhão

Nivaldo Cleto

Percival Henriques de Souza Neto

Rafael de Almeida Evangelista Rafael Henrique Rodrigues Moreira

Rosauro Leandro Baretta

Tanara Lauschner

Executive Secretary

Hartmut Richard Glaser

Executive Summary ICT in Health 2019

he ICT in Health survey investigates the access and use of information and communication technologies (ICT) in Brazilian healthcare facilities and their use by physicians and nurses. In this seventh edition, carried out in the period immediately before the dissemination of the COVID-19 pandemic in Brazil, the results outline the digital health in the country and the health system's readiness for this new context.

In terms of infrastructure, the availability of computers and Internet access in healthcare facilities has been increasing in recent years. In 2019, computer and Internet use was universal among private facilities, those located in capital cities, inpatient facilities with more than 50 beds and those that provided diagnosis and therapy services. The facilities with the lowest connectivity were public facilities (92% had computers and 85% had Internet access); and outpatient facilities and those located in noncapital cities (95% had computers and about 90% had Internet access). Regional differences

were also observed, as shown in Figure 1.

Among facilities with Internet access, the most common connections used were cable or fiber optic connections, reaching 86% of healthcare facilities in 2019. Connection via telephone lines (DSL) has gradually fallen in recent years, but was still used by 43% of the facilities. Connection via radio and satellite was present in 13% and 8% of facilities, respectively, and was more common in the North and Center-West regions.

The range of download speed of the main connection in healthcare facilities has been growing in recent years – a trend also observed in other Cetic.br/NIC.br surveys. Connections faster than 100 Mbps grew from 4% in 2018 to 11% of facilities in 2019. It is worth noting that differences in access to speeds greater than 10 Mbps occurred mainly among public (20%) and private (60%) facilities, and outpatient facilities (38%) and inpatient facilities with more than 50 beds (75%). These results show the persistence of disparities in access, especially among public facilities.

Patient information in electronic format

The use of electronic systems to record patient information is important to integrate patient care and improve the quality and effectiveness of the health system. During a pandemic, quick access to sound patient information makes it possible to monitor those in high-risk groups and aggregate data to make decisions about public health. The results for 2019 showed progress, with the presence of these systems in 82% of facilities, compared to 2018, when this percentage was 73%. Public facilities, inpatient facilities with up to 50 beds, and those in the North and Northeast region presented the lowest proportions of electronic systems, as shown in Chart 1.

IT GOVERNANCE AND INFORMATION SECURITY

Regarding information technology (IT) management and governance, in 65% of public facilities, computer technical support was performed by service providers hired by municipal health departments, while 69% of private facilities used service providers hired

by the facility itself. Inpatient facilities with more than 50 beds were the only ones in which the majority (67%) had an in-house team for this service.

Regarding information security, biometric-protected access to electronic systems presented the greatest positive variation compared to the previous edition (from 8% to 16%). Inpatient facilities (more than 50 beds) and facilities that provided diagnosis and therapy services presented

the best results in terms of the adoption of security tools (Chart 2). In the present edition, two new tools were included: data loss protection/prevention (DLP), present in 22% of healthcare facilities; and two-factor authentication, installed in 7% of facilities. These tools help strengthen security against information leaks: The first monitors events and system vulnerabilities; the second restricts access by unauthorized persons.

PATIENT DATA IN ELECTRONIC FORMAT

In 2019, there was an increase in the availability of patient information in electronic format. The main advances in comparison with 2018 were patient demographics (89% vs. 79%); the main reasons that led patients to medical services or appointments (64% vs. 50%); and admission, referral and discharge (56% vs. 33%).

As for the functionalities of electronic systems, emphasis goes to the increase in their availability in public facilities in recent years, mainly: listing lab test results for a specific

patient (from 17% in 2016 to 41% in 2019); listing patients on a specific medication (from 18% in 2016 to 40% in 2019); and writing medical prescriptions (29% to 51%). These increases may point to evolution in the level and complexity of the electronic systems adopted.

ABOUT A QUARTER
OF THE FACILITIES
OFFERED SERVICES
FOR BOOKING
APPOINTMENTS AND
TESTS AND VIEWING
LAB TEST RESULTS
ON THE INTERNET

ONLINE PRESENCE AND TELEHEALTH

In the current health crisis, both virtual communication and health services have played an important role in meeting recommendations for social isolation and coping with the pandemic. In 2019, private facilities (50%), inpatient facilities with more than 50 beds (51%), and those that provide diagnosis and therapy services (48%) had both websites and social

network profiles. However, more than half of public facilities (57%), about four out of ten outpatient facilities (39%), and inpatient facilities with up to 50 beds (44%) did not have websites or social network profiles.

Online services were more commonly provided by private facilities than public facilities. Booking tests (39%) and viewing lab test results (60%) on the Internet were most commonly provided by facilities that provided diagnosis and therapy services.

Regarding telehealth services, the survey investigated facilities that were authorized in the pre-pandemic period, and, as has been the case throughout the historical survey series, public facilities presented greater availability of these services. The main services provided were distance learning in health care, teleconsulting services, and distance research activities.

ICT ADOPTION IN PRIMARY HEALTHCARE UNITS

In this edition, the results for primary healthcare units (PHUs) are especially noteworthy, as they represent the point of

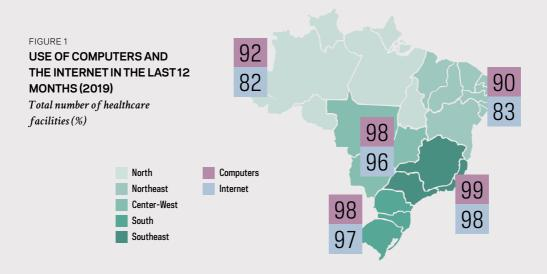


CHART 1

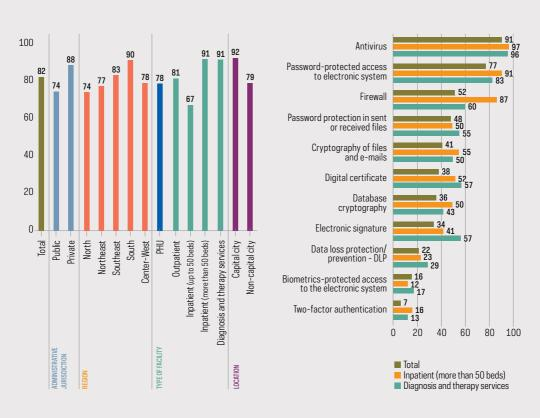
AVAILABILITY OF AN ELECTRONIC SYSTEM TO RECORD PATIENT INFORMATION (2019)

Total number of healthcare facilities that used the Internet in the last 12 months (%)

CHART 2

TYPE OF INFORMATION SECURITY TOOL USED (2019)

Total number of healthcare facilities that used the Internet in the last 12 months (%)



entry to the Brazilian Unified Health System (SUS) and play an essential role in monitoring the local population's health and in disease prevention. The 2019 results showed that 91% of these units had computers and 82% had Internet access, a result that remained stable in relation to 2018. However, there was

88% OF

PHYSICIANS AND

94% OF NURSES

THE USE OF ICT

CONSIDERED THAT

HAD IMPROVED THE

WORK PROCESSES

EFFICIENCY OF TEAM

improvement in relation to the adoption of electronic systems to record patient information, with an increase from 69% in 2018 to 78% in 2019.

How patient information is stored also varied considerably in relation to the previous year. These changes impacted the percentage of PHUs with patient data available electronically. In 2019, there was an increase in all the

investigated items, as shown in Chart 4. These results may indicate a transition trend in PHUs toward digital health strategies.

There were also positive variations in relation to the percentage of PHUs with electronic functionalities available in their systems. This increase occurred in administrative functionalities such as requesting lab tests and writing medical prescriptions.

Regarding the Internet presence of PHUs, 21% had websites and 20% had accounts or profiles on social networks. About a quarter provided online services to the population, such as booking appointments and tests and viewing lab test results (Chart 5).

A higher percentage had telehealth services, with 39% offering distance learning, 25%, telediagnosis, and 30% distance research activities.

ICT ACCESS AND USE BY HEALTHCARE PROFESSIONALS

The availability of computers and the Internet for professional use has remained stable in recent years. In 2019, among physicians, 88% had access

to computers and 94% had Internet access in the facilities. It is worth highlighting that in public facilities, 23% of physicians and 14% of nurses did not have any computers available. Among physicians with computer access, 54% wrote medical prescriptions in electronic format, and 31% did so both manually and electronically.

Nonetheless, 71% signed prescriptions by hand.

Of the telehealth tools investigated, distance learning was the most available to professionals (approximately 43% for both physicians and nurses). Distance research, teleconsulting and second formative opinions were available to at least one-quarter of professionals.

Regarding the perception of professionals about the impacts of ICT use, 83% of physicians considered that there was a reduction in medication administration errors, and also improvement in quality of treatment as a whole. Among nurses, 91% perceived greater efficiency of services, and 88%, improvement in patient care as a whole.

Methodology and access to data

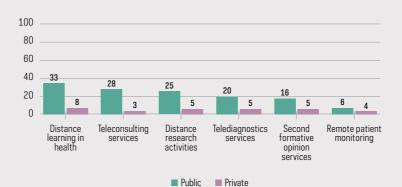
In this edition, interviews were conducted with 2,427 managers, 1,732 physicians and 2,458 nurses who worked at selected healthcare facilities. Data collection was conducted by telephone interviews between July 2019 and February 2020. The results of the ICT in Health survey, including tables of total values and margins of error for each indicator are available on Cetic.br's website (http://www.cetic.br) and data visualization portal (http://data.cetic.br/cetic). The methodological report and the data collection report can be accessed in both the printed publication and the website.

6

CHART 3

TELEHEALTH SERVICES AVAILABLE (2019)

Total number of healthcare facilities that used the Internet in the last 12 months (%)



40,880

Total number of PHUs

3,581

PHUs with no computers

3,637

PHUs with no Internet access

7,270

PHUs with Internet access and with no electronic system

CHART 4

PHU BYTYPE OF PATIENT DATA ELECTRONICALLY AVAILABLE (2018 AND 2019)

Total number of healthcare facilities that used the Internet in the last 12 months (%)

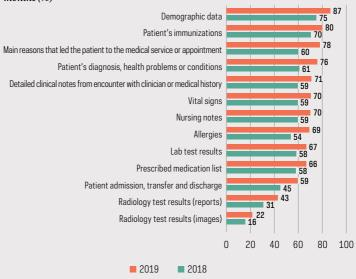


CHART 5

PHU BY SERVICES OFFERED TO PATIENTS THROUGH THE INTERNET (2019)

Total number of healthcare facilities that used the Internet in the last 12 months (%)



21%

PHUs with websites

20%

PHUs with social network profiles

ABOUT CETIC.br Cetic br

The Regional Center for Studies on the Development of the Information Society, a department of NIC.br, is responsible for producing indicators and statistics on the access and use of the Internet in Brazil, disseminating analyzes and periodic information on the Internet development in the country. Cetic.br is a Regional Study Center, under the auspices of UNESCO. More information at http://www.cetic.br/.

ABOUT NIC.br nicbr

The Brazilian Network Information Center – NIC.br (http://www.nic.br/) is a non-profit civil entity, which in addition to implementing the decisions and projects of the Brazilian Internet Steering Committee, has among its attributions: coordinate the registration of domain names – Registro.br (http://www.registro.br/), study, address and handle security incidents in Brazil – CERT.br (http://www.cert.br/), study and research network technologies and operations – CEPTRO.br (http://www.ceptro.br/), produce indicators on information and communication technologies – Cetic.br (http://www.cetic.br/), implement and operate Internet Exchange Points – IX.br (http://ix.br/), enable the participation of the Brazilian community in the global development of the Web and support the formulation of public policies – Ceweb.br (http://www.ceweb.br), and host the Brazilian W3C office (http://www.w3c.br/).

ABOUT CGI.br Cgi.br

The Brazilian Internet Steering Committee, responsible for establishing strategic guidelines related to the use and development of the Internet in Brazil, coordinates and integrates all Internet service initiatives in the country, promoting technical quality, innovation and dissemination of the services offered. Based on the principles of multistakeholderism and transparency, CGI.br represents a democratic Internet governance model, internationally praised, in which all sectors of society participate equitable in the decision-making. One of its formulations is the 10 Principles for the Governance and Use of the Internet in Brazil (http://www.cgi.br/principios). More information at http://www.cgi.br/.



Access complete data from the survey

The full publication and survey results are available on the **Cetic.br** website, including the tables of proportions, totals and margins of error.

